inde res.

Business

Review

January-March 2022

January-March in Brief

- Business performance was disappointing during the quarter, although we had successes in many areas
- Project revenue was not at the targeted growth path due to virtual events business
- Recurring revenue growth accelerated
- Profitability decrease was caused by planned investments and the weak volume of project sales
- Initiated growth efforts are well under control and we will scale them as sales is successful



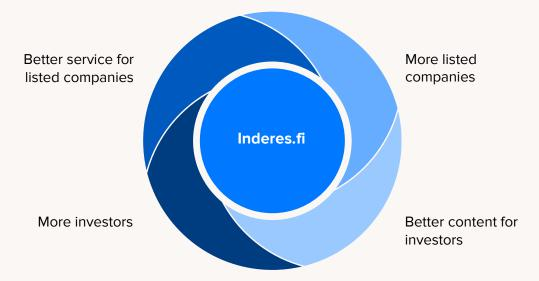






The Inderes Platform

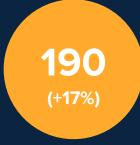
All listed companies



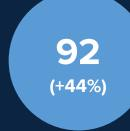
Inderes Community



January–March 2022



Number of listed company customers



Personnel at end of the period

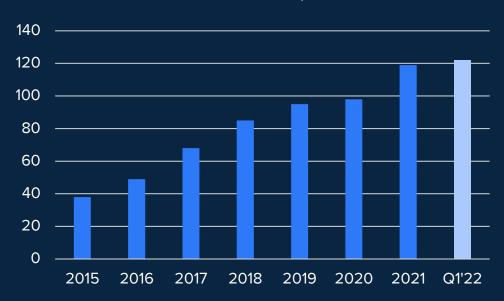


Number of active Community members

Research Services

- Contract portfolio for commissioned research grew by 17% and revenue grew strongly
- IPOs actualized in 2021 and the launching of new contracts will feed growth in 2022
- The team continues to perform consistently despite the uncertainty of the capital markets, the bids directed at our customer companies and the delays in IPO projects

Contract portfolio of commissioned research, contracts





Virtual Events (Flik)

- Revenue decreased from the previous year
 - Sales increased in listed company customers due to interim report and AGM productions, but decreased in other customer segments
 - The share of other customers in the business was low as strategic focus was on listed companies
- The sales team has activated to turn revenue back to growth in H2
- We must be able to cope with rapid changes in the operating environment
 - Changes in the pandemic situation have caused severe fluctuations in short-term demand over the past 2 years
 - The Ukrainian crisis affects activity in the event industry in terms of major events
 - Large CMD productions transferred to H2



IR Solutions

- Revenue increased strongly and the commercialization of R&D investments progresses
- Some 50% market share was achieved in AGM solutions in Finland in two years
- Sales of IR website solutions and advisory services increased strongly and we strengthened the product with new features
- Strategic cooperation with HCA is an important step toward the commercialization of our technologies in Denmark and Norway, the cooperation also supports the expansion of Inderes Sweden





Figures and outlook



Income Statement January–March 2022

- Revenue grew by 5% (79%)
- Share of recurring revenue was 53% (44%)
 - Growth in recurring revenue accelerated to 26% (13%)
 - Change in project revenue was -12% (236%)
- Growth investments were visible as increased costs.
 - Materials and services costs decreased by 18% due to the drop in project revenue and the growth of own personnel
 - The number of personnel grew by 42%, being on average 88 (62) employees, and personnel costs increased by 47%
 - The increase in other operating expenses by EUR 0.1 million was related to studio and office expenses and other expenses generated through personnel growth
- EBITA totaled EUR 0.3 million (0.8) and accounted for 10% (26%) of revenue

MEUR	Q1/2022	Q1/2021	Change
Revenue	3.224	3.083	5%
Other operating income	0.001	0.001	-44%
Materials and services	-0.369	-0.448	-18%
Personnel costs	-1.979	-1.347	47%
Other operating expenses	-0.514	-0.456	13%
EBITDA	0.362	0.832	-56%
Depreciation according to plan	-0.034	-0.028	22%
EBITA	0.328	0.804	-59%
Depreciation of consolidated			
goodwill	-0.085	-0.085	0%
EBIT	0.243	0.719	-66%



Outlook

Guidance for 2022 (revised)

- Revenue is expected to be EUR 14.0-15.0 million (previously 14.0-15.5 MEUR)
- EBITA is expected to be EUR 1.9-2.6 million (previously 1.9-2.8 MEUR)

Background for the outlook

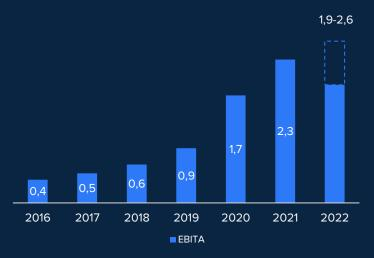
- Inderes' strengthened competitiveness supports the growth of the research business and IR solutions
- Revenue of the virtual events business is expected to remain stable in 2022
- The Ukrainian war and the uncertainty of the capital markets slow down IPO activity and have a negative impact on virtual event demand
- We expect the profitability of Finnish operations to remain stable and investments in Swedish operations will burden profitability during 2022
 - We estimate that investments in Sweden will be over EUR 1 million in 2022, of which less than EUR 0.5 million will be recognized in the balance sheet

Revenue (EUR million) 14,0-15,0 11,8 2,3 3,2 5,0 1,8 2016 2017 2018 2019 2020 2021 2022

EBITA (EUR million)

Guidance range

Revenue





What next?





Operating Environment

- We are used to and prepared for dramatic fluctuations in the operating environment
- We prepare for uncertainty by investing in recurring service concepts, growth in the existing customer base and expansion to new target markets
- The war in Ukraine has an indirect effect on us through the uncertainty on the capital markets and in the economy
- In the virtual events business, uncertainty has affected customer activity in organizing major events
- The uncertainty on the capital markets affects IPO activity, which is reflected in the growth of the target markets for all business areas

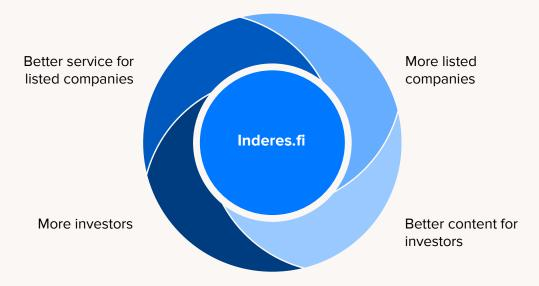


Market Trends

- 1. The number of retail investors is increasing and the popularity of direct equity investment is growing
- 2. IPOs are becoming more common as an alternative for growth entrepreneurs
- 3. Listed companies want to invest in transparency and investor communications
- Digital channels enable more effective and efficient investor communications for listed companies



All listed companies



Inderes Community

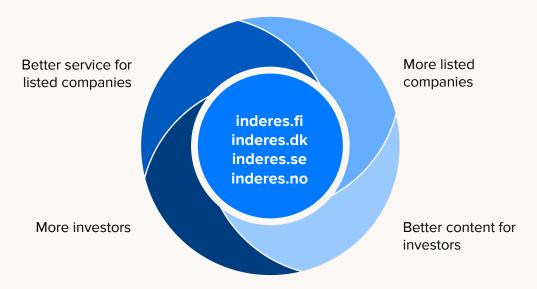


Cornerstones of the Strategy

- 1. We are growing in the listed company market by enabling efficient and effective investor communication for our customers
- 2. We will continue disciplined expansion into new market segments where we can be excellent
- 3. We build the world's most communitybased investor service while ensuring quality



All listed companies



Inderes Community



HCA cooperation is the first step toward a Nordic network







inde res.

Why do we want to become a Nordic operator?

- The network effects of the operating model are considerable
- Due to the chicken or egg paradox scaling operations to a new market is challenging
- Through a partnership like HCA, we can expand to a new market effectively
- In the cooperation, HCA gains access to tools, technology and an operating model that have been proven effective in Finland
- In the long term, the Nordic network would have significant benefits for both listed company platform customers and investor community members





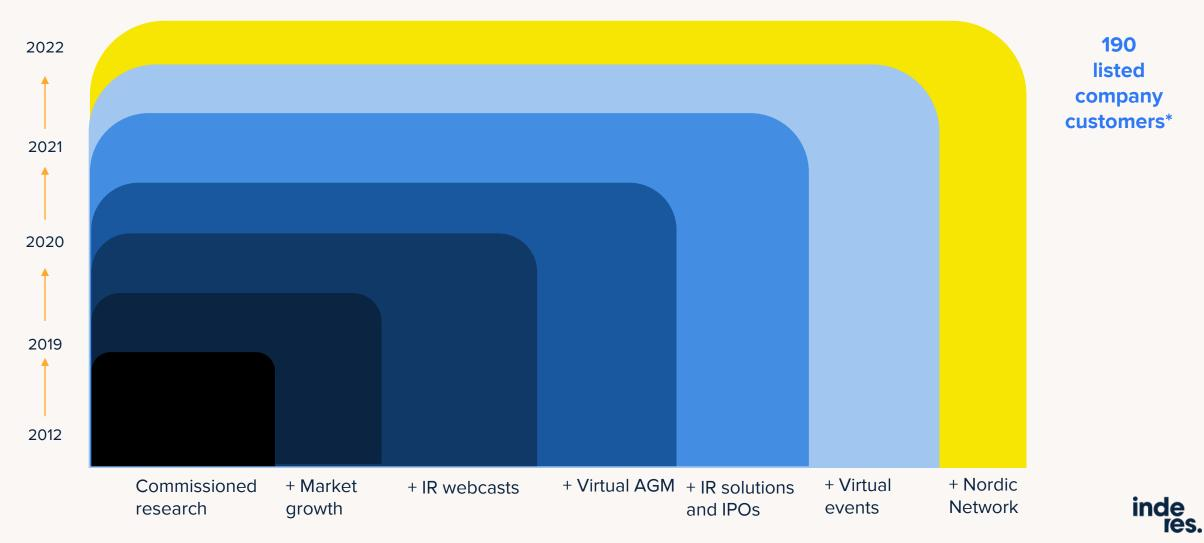








Disciplined expansion to new market segments continues



Targets

Long-term financial targets

 The company's aim is to maintain a combined revenue growth rate and profitability (EBITA%) of 30-50%, regardless of the economic cycle

Eternity targets

- We prefer to be a small and excellent company rather than a large and mediocre one
- We never compromise our values
- We help our personnel grow as professionals and individuals



Historical Outcome

	2016	2017	2018	2019	2020	2021
Revenue growth%	25%	29%	40%	56%	76%	36%
EBITA %	21%	21%	19%	18%	20%	20%
Total	46%	50%	59%	74%	96%	55%



Investor contacts

Mikael Rautanen

CEO +358 50 346 0321 mikael.rautanen@inderes.fi

lina Mailas

Investor Relations +358 50 500 5762 lina.mailas@inderes.fi

Mikko Wartiovaara

CFO +358 50 577 4092 mikko.wartiovaara@inderes.fi

Inderes Oy

Itämerentori 2 FI-00180 Helsinki, Finland +358 10 219 4690

Information is an investor's fundamental right.

inderes.fi

